

CABLING STRUCTURE RACEWAYS

TELECOM.samm.com

Fiber Raceway Systems

Samm fiber optic raceway system is a fully enclosed ducting system that segregates, routes, and protects fiber optic cables and jumpers from building entry point to fiber termination and distribution equipment. With the raceway system, fiber is easily traced and accessed through its convenient fully wrap-around, lay-in design.

Straight channels and curved fittings are specifically designed to prevent fibers from violating a 50mm minimum bend Radius requirement and they protect fibers from snagging, crimping, and stress.


The system's modular design and extensive mounting kit selection enable the Project engineer to meet cable capacity requirements and future expansion needs using existing superstructure, cable racking and/or equipment racking.

The flexibility and simplicity of the Samm raceway system ensures cost-effective installations for new or existing cable routes in Central Offices, CEVs, Head-ends, Remote Offices, Data Centers, and Wiring Closets.

Technical Features

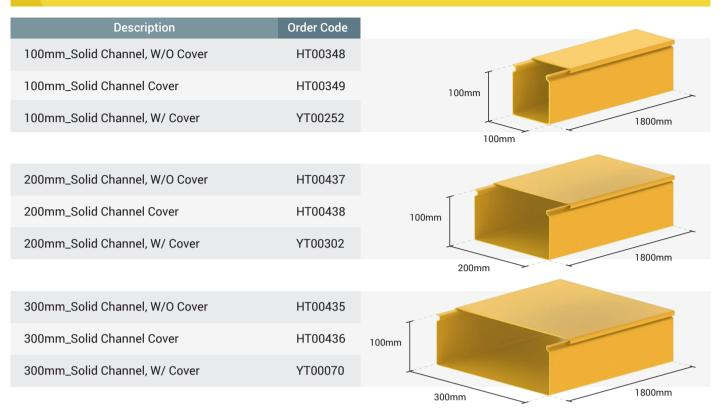
- All exposed surfaces are textured
- High impact thermoplastic robust design, PC/ABS blend
- Flammability rating of V-0 according to UL 94
- Hardware-free covers on all components
- Halogen-free (RoHS complaint)
- Robust and strong product design
- Versatile mounting kits
- Internal cable retainers







Solid Channels



Usable Filling Capacities

	Cable Diameter mm	Duct 100 x 100	Duct 100 x 200	Duct 100 x 300	Tube 50 D.	Tube 100 D.
	1.7	960	1920	2880	250	500
Decemented	2	721	1443	2164	208	415
Recommended	2.4	500	1000	1500	144	288
	3	320	640	960	100	200
	1.7	1728	3456	5184		
Maximum	2	1298	2597	3895		
Waxillulli	2.4	905	1810	2715		
	3	580	1160	1740		

Recommended numbers are according to Telcordia 449 (maximum 50 mm pile height)

Assemblies

Channel to Channel Assembly

To create straight sections of channel beyond 1.8 meter in length, individual straight sections are joined using a channel splice position the end of one channel half way into the channel splice. Fasten the two components using M6 mushroom head bolts and nuts butt the second channel to the first within the channel splice, assemble and fasten in a similar manner.

Description	Order Code
100mm_Solid Channel Fitting	YT00249
200mm_Solid Channel Fitting	YT00299
300mm_Solid Channel Fitting	YT00251



Fitting to Fitting Assembly

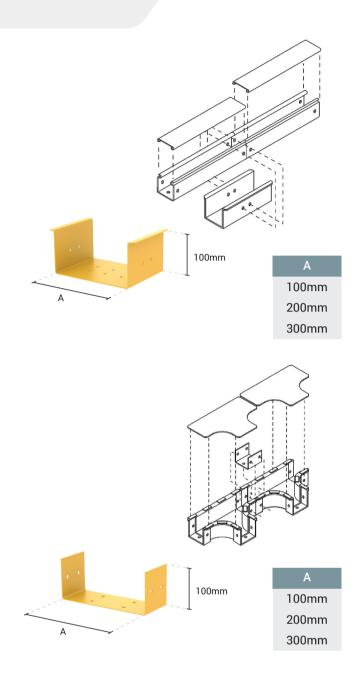
To assemble two fittings together use a fitting splice fitting splices are designed to fit within the female receptacle on each fitting. Position the fitting splice within the receptacle of the fitting itself. Fasten the two components using M6 mushroom head bolts and nuts place the second fitting over the fitting splice and fasten in a similar manner.

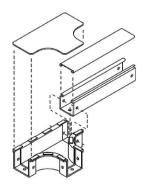
Description	Order Code
100mm_Accessory Fitting	YT00127
200mm_Accessory Fitting	YT00075
300mm_Accessory Fitting	YT00254



Fitting to Fitting Assembly

All fittings are designed with female receptacles at their outlets. These receptacles are dimensionally designed to accept straight channels without the use of additional parts or junction kits. This helps to reduce the total number of parts required for typical installations. Fewer parts to install translates into reduced material costs and assembly time. To install a fitting to the end of a channel section, simply slip the channel into the receptacle of the fitting. Fasten the two components using M6 mushroom head bolts and nuts.When complete the channel cover fits under the fitting cover, eliminating any gaps.





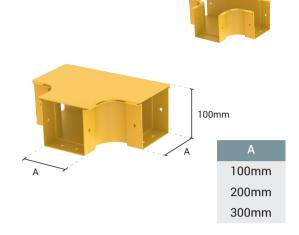
No Accessory Fitting Required!

Fittings

I

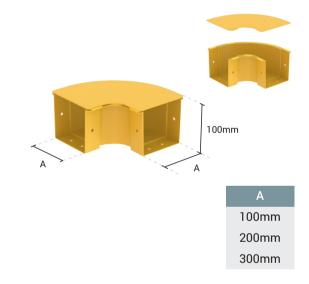
Horizontal "T" Connections

Description	Order Code
100mm_Horizontal "T" Connection, W/O Cover	HT00334
100mm_Horizontal "T" Connection Cover	HT00335
100mm_Horizontal "T" Connection, W/ Cover	YT00241
200mm_Horizontal "T" Connection, W/O Cover	HT00622
200mm_Horizontal "T" Connection Cover	HT00623
200mm_Horizontal "T" Connection, W/ Cover	YT00304
300mm_Horizontal "T" Connection, W/O Cover	HT00371
300mm_Horizontal "T" Connection Cover	HT00372
300mm_Horizontal "T" Connection, W/ Cover	YT00086



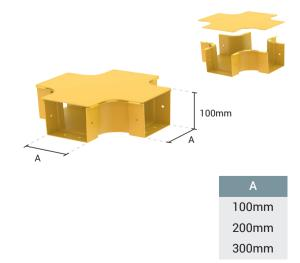
90° Horizontal Elbows

Description	Order Code
100mm_Horizontal Elbow, W/O Cover	HT00337
100mm_Horizontal Elbow Cover	HT00336
100mm_Horizontal Elbow, W/ Cover	YT00242
200mm_Horizontal Elbow, W/O Cover	HT00624
200mm_Horizontal Elbow Cover	HT00625
200mm_Horizontal Elbow, W/ Cover	YT00303
300mm_Horizontal Elbow, W/O Cover	HT00362
300mm_Horizontal Elbow Cover	HT00361
300mm_Horizontal Elbow, W/ Cover	YT00256



4-Way Cross Connections

Description	Order Code
100mm_4 Way Cross Connection, W/O Cover	HT00344
100mm_4 Way Cross Connection Cover	HT00345
100mm_4 Way Cross Connection, W/ Cover	YT00246
200mm_4 Way Cross Connection, W/O Cover	HT00656
200mm_4 Way Cross Connection Cover	HT00657
200mm_4 Way Cross Connection, W/ Cover	YT00309
300mm_4 Way Cross Connection, W/O Cover	HT00396
300mm_4 Way Cross Connection Cover	HT00397
300mm_4 Way Cross Connection, W/ Cover	YT00227





sam>

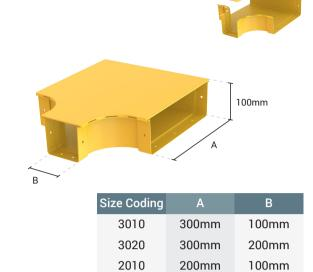
I

Horizontal "T" Reducers

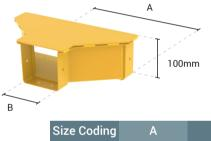
Description	Order Code
3010_Horizontal "T" Reducer, W/O Cover	HT00346
3010_Horizontal "T" Reducer Cover	HT00347
3010_Horizontal "T" Reducer, W/ Cover	YT00247
3020_Horizontal "T" Reducer, W/O Cover	HT00645
3020_Horizontal "T" Reducer Cover	HT00646
3020_Horizontal "T" Reducer, W/ Cover	YT00313
2010_Horizontal "T" Reducer, W/O Cover	HT00647
2010_Horizontal "T" Reducer Cover	HT00648
2010_Horizontal "T" Reducer, W/ Cover	YT00312



Description	Order Code
3010_Horizontal Reducer, W/O Cover	HT00366
3010_Horizontal Reducer Cover	HT00365
3010_Horizontal Reducer, W/ Cover	YT00257
3020_Horizontal Reducer, W/O Cover	HT00660
3020_Horizontal Reducer Cover	HT00661
3020_Horizontal Reducer, W/ Cover	YT00073
2010_Horizontal Reducer, W/O Cover	HT00662
2010_Horizontal Reducer Cover	HT00663
2010_Horizontal Reducer, W/ Cover	YT00314



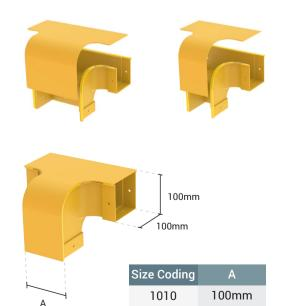




~	
300mm	100mm
300mm	200mm
200mm	100mm
	300mm

Vertical Offset Drops | 100mm

Description	Order Code
1010_Vertical Offset Drop, W/O Cover	HT00637
1010_Vertical Offset Drop Cover	HT00638
1010_Vertical Offset Drop, W/ Cover	YT00298
1020_Vertical Offset Drop, W/O Cover	HT00640
1020_Vertical Offset Drop Cover	HT00639
1020_Vertical Offset Drop, W/ Cover	YT00563

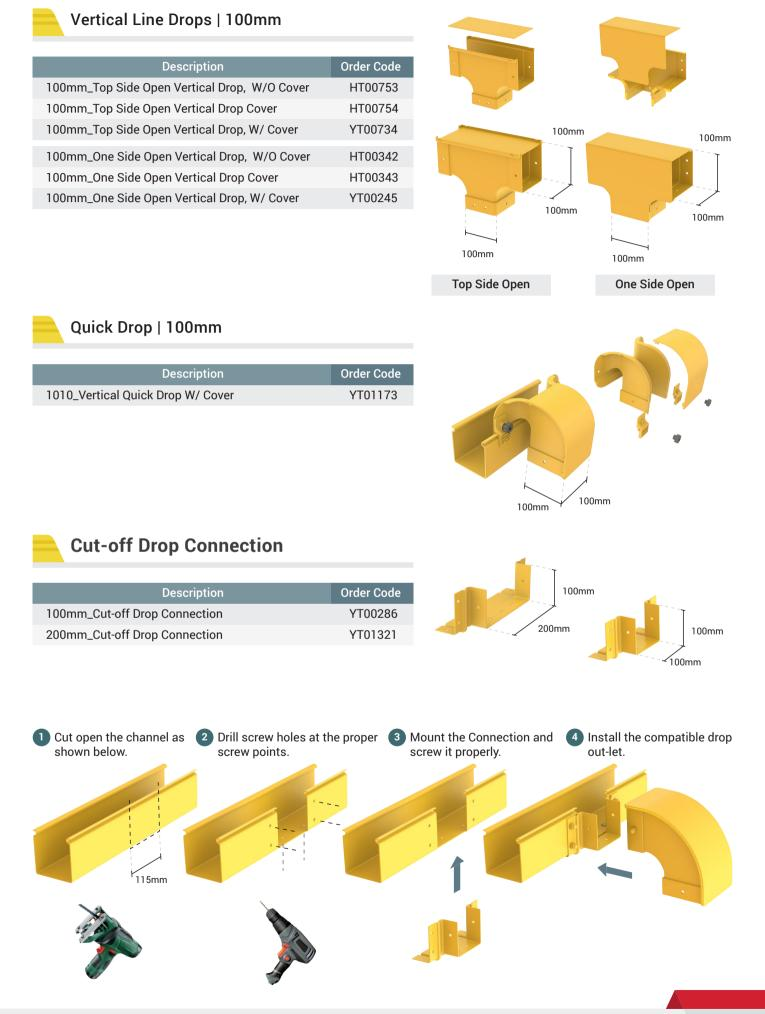




200mm

1020



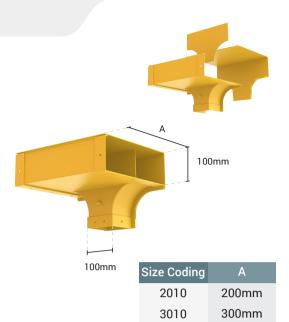


sam>

Cable Raceways & Pathways

Vertical Line Drops

Order Code
HT00642
HT00641
YT00310
HT00359
HT00360
YT00255






90° Inside/Outside Open Vertical Elbows

Description	Order Code
100mm_Inside Open Vertical Elbow, W/O Cover	HT00338
100mm_Inside Open Vertical Elbow Cover	HT00339
100mm_Inside Open Vertical Elbow, W/ Cover	YT00243
100mm_Outside Open Vertical Elbow, W/O Cover	HT00341
100mm_Outside Open Vertical Elbow Cover	HT00340
100mm_Outside Open Vertical Elbow, W/ Cover	YT00244
200mm_Outside Open Vertical Elbow, W/O Cover	HT02301
200mm_Outside Open Vertical Elbow Cover	HT02302
200mm_Outside Open Vertical Elbow, W/ Cover	YT01320









Inside Open

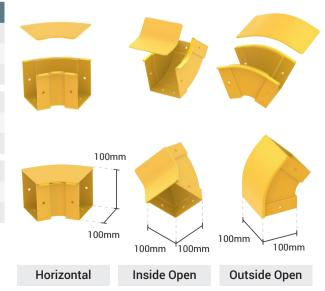
Outside Open Outside Open

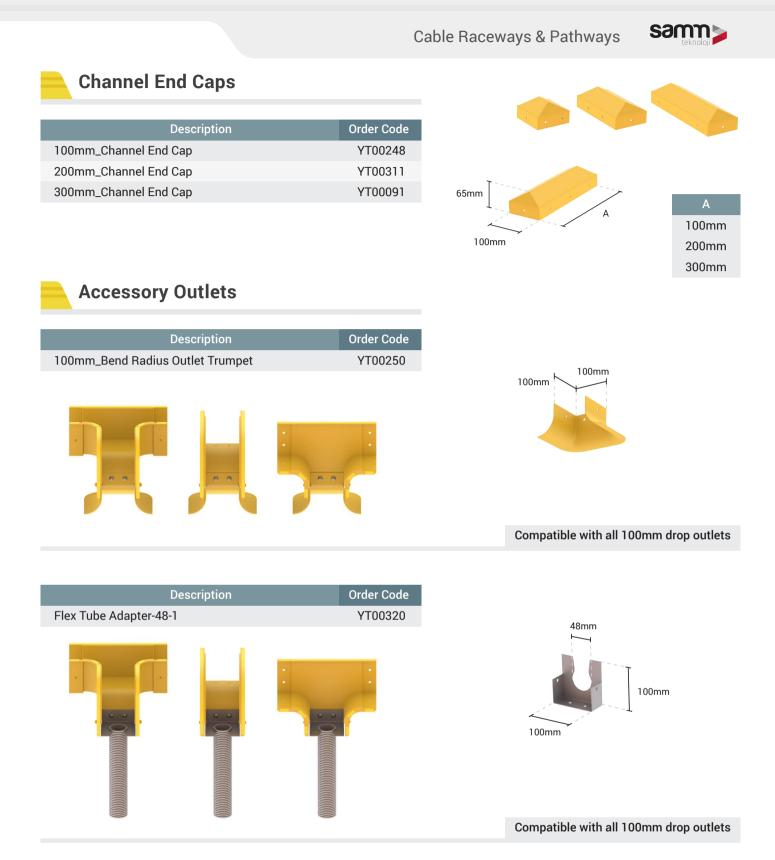


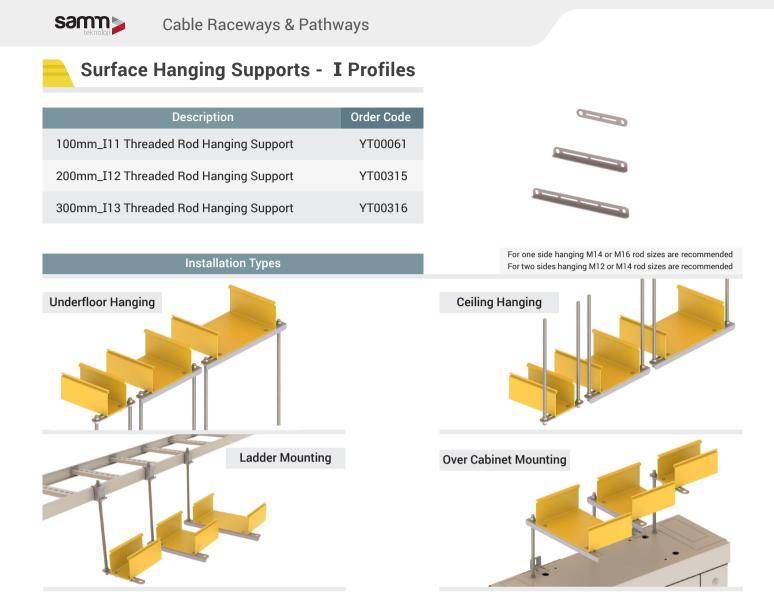
I

45° Horizontal/Vertical Elbows

Description	Order Code
100mm_Horizontal Elbow 45°, W/O Cover	HT00649
100mm_Horizontal Elbow 45° Cover	HT00650
100mm_Horizontal Elbow 45°, W/ Cover	YT00123
100mm_Outside Open Vertical Elbow 45°, W/O Cover	HT00651
100mm_Outside Open Vertical Elbow 45° Cover	HT00652
100mm_Outside Open Vertical Elbow 45°, W/ Cover	YT00565
100mm_Inside Open Vertical Elbow 45°, W/O Cover	HT00653
100mm_Inside Open Vertical Elbow 45° Cover	HT00654
100mm_Inside Open Vertical Elbow 45°, W/ Cover	YT00564







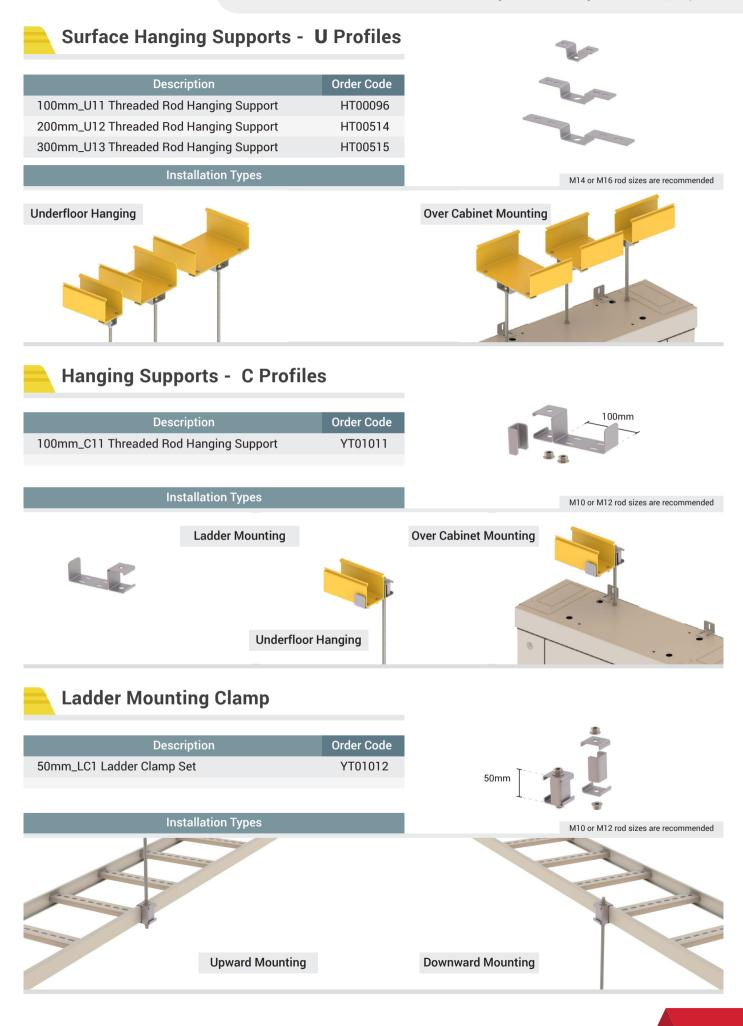
Ladder Hanging Supports - L Profiles

Description	Order Code
100mm_L11 Cable Ladder Connection Set	YT00645
200mm_L12 Cable Ladder Connection Set	YT00646
300mm_L13 Cable Ladder Connection Set	YT00647



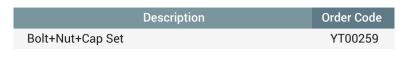


samn





Raceway Fastening Components



Flex Tubes

Description	Order Code
Single Wall Slitted Flex Tube-48	YT00644







Galvanized Steel Rods and Nuts

Description	Order Code
M10 Threaded Rod,Galvanized-1M	HT00350
M12 Threaded Rod,Galvanized-1M	HT01215
M14 Threaded Rod,Galvanized-1M	HT01216
M16 Threaded Rod,Galvanized-1M	HT01217

Description	Order Code
DIN 6923 M10 Flanged Nut,Galvanized	HT00890
DIN 6923 M12 Flanged Nut,Galvanized	HT01218
DIN 6923 M14 Flanged Nut,Galvanized	HT01219
DIN 6923 M16 Flanged Nut,Galvanized	HT01220



